



Floor Springs

DORMA BTS 80 **BTS 75 V**

Universal application, individual functions and assured quality

Whether standard, narrow or wide, whether LH, RH, or single or double action – DORMA BTS 80 and BTS 75 V door springs are designed for all types of door. A comprehensive program of accessories ensures that they can be used successfully with a wide variety of door constructions and floor coverings.

Thanks to a wide range of functions, which can be individually selected to suit different requirements, DORMA BTS 80 and BTS 75 V floor springs offer maximum reliability and quality.

Certified to ISO 9001.

Data and features		BTS 80	BTS 75 V			
Spring strength (EN)	3	4	6	1–4		
Spring strength adjustn	_	_	_	•		
Standard and	≤ 950 mm	•	_	_	-	
external doors1)	≤ 1100 mm	-	•	_	•	
	≤ 1400 mm	-	-	•	_	
Fire and smoke check	_	_	_	•		
Max. leaf weight (kg)		300	120			
Non-handed, suitable f						
single and double action		•				
Closing speed	175° – 0°		_			
adjustable by valve	175° – 15°		•			
	15° – 0°		•			
Backcheck, mechanica		•	•			
Delayed action adjustal						
(selectable alternative t						
hold-open feature)		•		-		
Hold-open	Adjustable		•	_		
	Fixed 90°		•			
	Fixed 105°		•			
Coverplate	cement box		-			
secured to	floor spring		•			
Weight in kg		7.1	3.0			
Dimensions in mm	Length		285			
	Width		82			
	Height	60			50	
Floor spring tested to E	•			•		
(€ marking for building	In preparation					

- yes − no
- 1) For applications involving particularly high or heavy loads, and doors which have to close against wind or draught conditions, the next larger spring strength should be selected.

Benefits...

... for the trade

- Reduced stock requirements because of separate, interchangeable spindles.
- Slim product range offering all key functions.

...for the installer

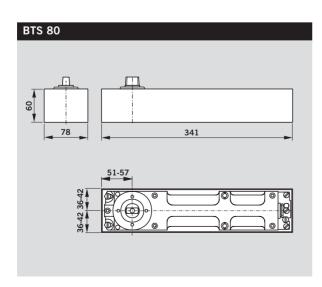
- Suitable for installation with LH or RH single and double action doors.
- Interchangeable spindles enable easy adaptation to structural conditions – even when retrofitted.

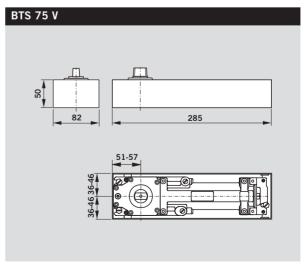
...for the architect/specifier

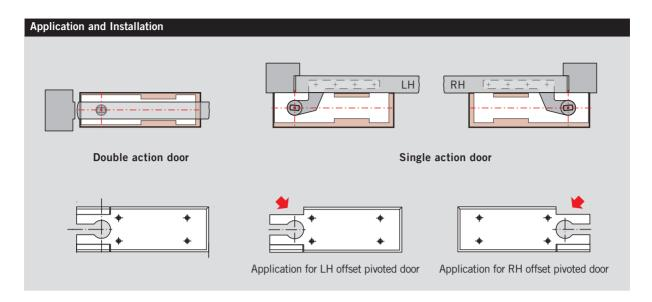
- Concealed installation for maximum visual elegance
- All essential functions provided
- Proven, robust design capable of withstanding leaf weights of up to 300 kg (BTS 80).

...for the user

- Constant, temperatureindependent closing cycle.
- Highly efficient mechanism gives maximum user convenience.



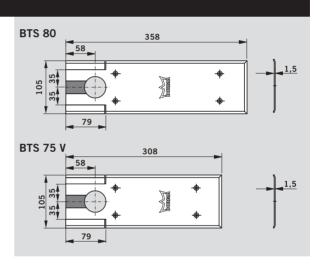




Accessories

Universal cover plate

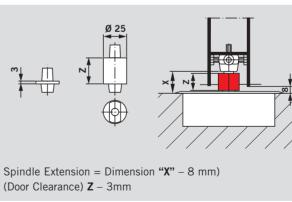
Adaptable to right or left hand single action applications by simply snapping off the appropriate pre-blanked corner sections. For double action doors, the corner sections remain in place. The universal cover plate is available in stainless steel or satin brass (material thickness 1.5 mm).



Spindles

A range of interchangeable spindles is available to provide greater floor clearance if required (e.g. doors with thresholds, carpeted floors etc).

Special spindles available on application: e.g. with flat face profile and 3° offset or square section; spindles for non-DORMA-specific accessories are also available.



DORMA 2300 sealing compound

For filling cavities between the floor spring body and the cement box to protect against moisture penetration. Information about other accessories such as door straps and top centres can be found in the "Accessories for DORMA BTS Floor Springs" leaflet

BTS 80 / 75 V, GB



Standard equipmen	nt and accessories															
BTS 80 floor spring	BTS 75 V floor spring	Standard (C)	Extended spindles (extension in mm			m)	A A						2300 sealing compound 0.5 kg			
		45200401 Stan	45200402 ч	45200403 5	45200404 5	12,61700419	45200405 등	45200406 N	45200407 5	45200414 %	45200408 🖰	45200409 5	45200410 &	45200411 5	45200412 5	45090059
Including cement b	oox and standard spin	dle														
EN 3	EN 1 – 4	•	#	#	#	#	#	#	#	#	#	#	#	#	#	#
80120000 EN 4	61701000 EN 1 – 4 with hold-open at 90°	•	#	#	#	#	#	#	#	#	#	#	#	#	#	#
80110000 EN 6	61701200 EN 1 – 4 with hold-open at 105°	•	#	#	#	#	#	#	#	#	#	#	#	#	#	#
80130000	61701300															
Including cement b	oox without spindle															
EN 3 80120001	EN 1 – 4 61701001	#	#	#	#	#	#	#	#	#	#	#	#	#	#	#
EN 4 80110001	EN 1 – 4 with hold-open at 90° 61701201	#	#	#	#	#	#	#	#	#	#	#	#	#	#	#
EN 6 80130001	EN 1 – 4 with hold-open at 105° 61701301	#	#	#	#	#	#	#	#	#	#	#	#	#	#	#
Universal cover pla	te															
46700000	46700059	Stai	nless	steel												
46700100	46700159	Sati	n bra	SS			_					>				

= Floor spring with spindle

= Accessories

BTS 80 specification text

Universal non-handed floor spring conforming to DIN EN 1154 for single and double action doors up to max. 300 kg leaf weight. With adjustable closing speed and closing action from approx. 175°, with hydraulically fully controlled closing cycle and backcheck. With integral pressure compensation feature for temperature-independent hold-open between 75° and 175° (removable). With adjustable hold-open start point and delayed action (end of delayed action range adjustable between 75° and 105°). Including cement box.

Size

- □ EN 3 □ EN 4
- □ EN 6

Accessories

- ☐ Spindle
- ☐ standard
- ☐ ... mm extension ☐ special model ...
- ☐ Universal cover plate (1.5 mm thick)
 - ☐ stainless steel
 - ☐ satin brass
- ☐ Sealing compound

Make: DORMA BTS 80

DORMA BTS 75 V specification text

Universal floor spring conforming to DIN EN 1154, non-handed unit suitable for LH and RH single and double action doors up to 120 kg leaf weight, with adjustable spring strength (size EN 1-4) and closing speed, with closing action operational from approx. 175°. Featuring hydraulically fully controlled closing cycle and backcheck. Including cement box.

Models

- ☐ With spindle ☐ Without spindle
- ☐ Fixed hold-open at 90° ☐ Fixed hold-open at 105°

Accessories

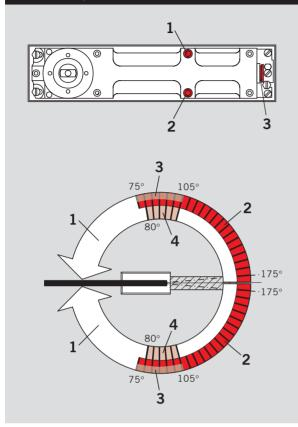
- ☐ Spindle
 - ☐ standard
 - □ ... mm extension
 - ☐ special design...
- ☐ Universal cover plate
 - (1.5 mm thick)
 - ☐ stainless steel
 - ☐ satin brass
- ☐ Sealing compound

Make: DORMA BTS 75 V

4 BTS 80 / 75 V, GB



Standard and optional functions of the BTS 80



- 1 Adjustable closing speed
- 2 Hold-open range or delayed action range
- **3** Adjustment range point at which hold-open begins, or end of delayed action range (approx. 75° to 105°).
- **4** Mechanical backcheck (from approx. 80°)

Hydraulic hold-open

The integrated hold-open function allows the door to be held open at any angle between 75° and 175°. The angle at which the hold-open function begins can be adjusted in the range of 75° to 105°.

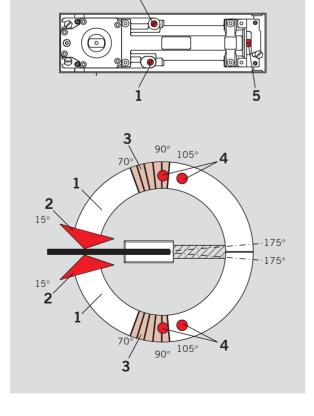
Backcheck

The integrated mechanical backcheck function protects the wall and door from damage caused by excessively vigorous opening.

Delayed action

The delayed action function slows the door closing speed, thereby allowing disabled persons, mothers with pushchairs, staff with trolleys or hospital gurneys etc. to pass through the door without problem.

Standard and optional functions of the BTS 75 V



- 1 Adjustable closing speed in the range 175° 15°.
- 2 Adjustable closing speed in the range 15° 0°.

Closing speed

With two independently adjustable closing ranges $(175^{\circ}-15^{\circ}$ and $15^{\circ}-0^{\circ}$) the DORMA BTS 75 V is ideally adaptable to different structural conditions.

Backcheck

The integrated mechanical backcheck function protects the wall and door from damage caused by excessively vigorous opening.

- **3** Mechanical backcheck (from approx. 70°).
- **4** Fixed hold-open at 90° or 105° (option).
- **5** Adjustable spring strength (EN 1–4).

Fixed hold-open (option)

With the fixed hold-open function the door can be held open at an angle of 90° or 105°, depending on model.

Not suitable for use on Fire doors.

The DODA

The DORMA BTS 75 V is CERTIFIRE approved (Certificate No. 127) for door types ITT 120.

5

BTS 80 / 75 V, GB



Door Control



Automatic



Glass
Fittings and
Accessories



Security/ Time and Access (STA)



Movable Walls

Division Door Control worldwide

Central Europe

DORMA GmbH + Co. KG Breckerfelder Str. 42–48 D-58256 Ennepetal Phone: +49 23 33/7 93-0 Fax: +49 23 33/7 93-4 95

Australia

DORMA Door Controls Pty. Ltd. 52 Abbott Road Hallam/Victoria 3803 Australia Phone: +61 3/97 96 35 55 Fax: +61 3/97 96 39 55

Emerging Markets

DORMA GmbH + Co. KG Breckerfelder Str. 42–48 D-58256 Ennepetal Phone: +49 23 33/7 93-0 Fax: +49 23 33/7 93-495

Far East

DORMA Door Controls Pte. Ltd. No. 2 Jalan Terusan, Jurong Singapore 619285 Phone: +65 62 68/76 33 Fax: +65 62 65/79 14

France

DORMA France S.A.S Europarc 42/44, rue Eugène Dupuis F-94046 Creteil Cedex Phone: +33 1/41 94 24 00 Fax: +33 1/41 94 24 01

Gulf

DORMA Gulf Door Controls FZE Jebel Ali Free Zone, Roundabout 8, Unit VC 02 Dubai, United Arab Emirates Phone: +971 48/83 90 14 Fax: +971 48/83 90 15

North America

DORMA Architectural Hardware DORMA Drive, Drawer AC Reamstown, PA 17567 Phone: +1-800-523-8483 Fax: +1-800-274-9724 Scanbalt

DORMA Danmark A/S Sindalvej 6 – 8 DK-2610 Rødovre Phone: +45 44/54 30 00 Fax: +45 44/94 95 04

South Africa

DORMA Door Controls (Pty.) Ltd. Kings Court 4A Mineral Crescent ZA-2000 Crown/Gauteng Johannesburg Phone: +27 11/8 30 02 80 Fax: +27 11/8 30 02 91

South America

DORMA Sistemas de Controles para Portas Ltda. Av. Piracema, 1400 Centro Empresarial Tambore CEP 06400 Barueri/ São Paulo, Brasil Phone: +5511/41913244 Fax: +5511/41912193

South-East Europe DORMA AUSTRIA GmbH

Pebering Strass 22 A-5301 Eugendorf Phone: +43 62 25/2 84 88 Fax: +43 62 25/2 84 91

South Europe

DORMA Italiana S.r.I. Via. A. Canova 44/46 I-20035 Lissone (MI) Phone: +39 039/24 40 31 Fax: +39 039/24 40 33 10

DORMA Ibérica, S.A. Camino San Martin de la Vega, 4 E-28500 Arganda del Rey (Madrid) Phone:+3491/8757850 Fax: +3491/8757881

UK/Ireland

DORMA UK Ltd.
Door Controls Division
Wilbury Way
GB-Hitchin
Hertfordshire SG4 OAB
Phone: +44 14 62/47 76 00
Fax: +44 14 62/47 76 01



WN 052 420 51532, 11/03, BTS 80/75 V, GB, X. DD. 11/03 · Subject to change without notice